

- → Maintained safe operations no major incidents
- → Aerodrome safeguarding satisfied
- → Grass & Wildlife Management
- Minimum establishment maintained to meet regulatory compliance

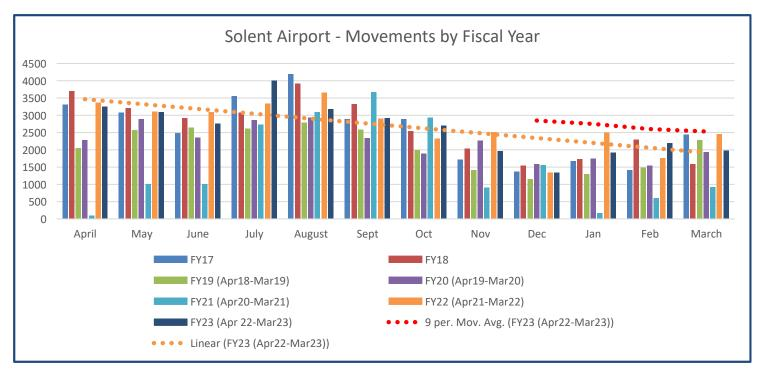


- → Continued development of the airport team
- → Use of RCA functional staff
- → Continued development of Tenant relationships
- → Extended targeting of new customers
- → Ensuring Stakeholder engagement
- → Fostered community support continues with bi-annual charity events and airport tours
- → Social media, Newsletters (bi-monthly) and e-marketing well established
- → Pricing model enhanced to include T&Gs
- → Regular flying events and fly-in promotions on the calendar





Category	2023 vs 2022
Movements	(5%)
Income	35%
Average spend	11%
Savings (Controlled Costs)	9%





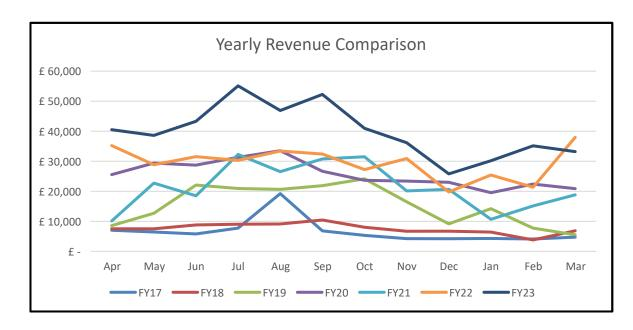
	April – Mar 2022	April – Mar 2023					
	Operator						
Business	21,054	23,102					
General Aviation	3,901	3,554					
Other Fixed-wing	7,852	4,801					
Other Helicopter	767	319					
Fixed-wing							
Movements	17,001	17,188					
T and G	15,254	13,778					
Sub-Total	32,255	30,966					
Helicopter							
Movements	1,009	782					
T and G	310	28					
Sub-Total	1,319	810					
Grand Total	33,574	31,776					

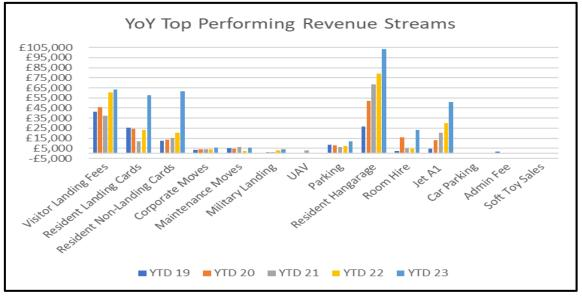




Fuel Sales	FY23	FY22	Var.
Avgas	208,000	180,000	16%
JetA1	158,000	60,000	163%
Total	368,000	240,000	53%







FY23 Executive Highlights The P&L

P&L Summary (All in £0'000s)	FY23 Year End Output	Bud	Var.	6+6 Fcast	Var.
Total Income	478	422	13%	448	7%
RCA Controllable Costs	(716)	(788)	9%	(730)	2%
RCA Operational P&L	(238)	(366)	35%	(282)	16%
FBC Uncontrolled Costs	(201)	(180)	(12%)	(192)	(4%)
P&L	(439)	(545)	20%	(474)	8%

Income

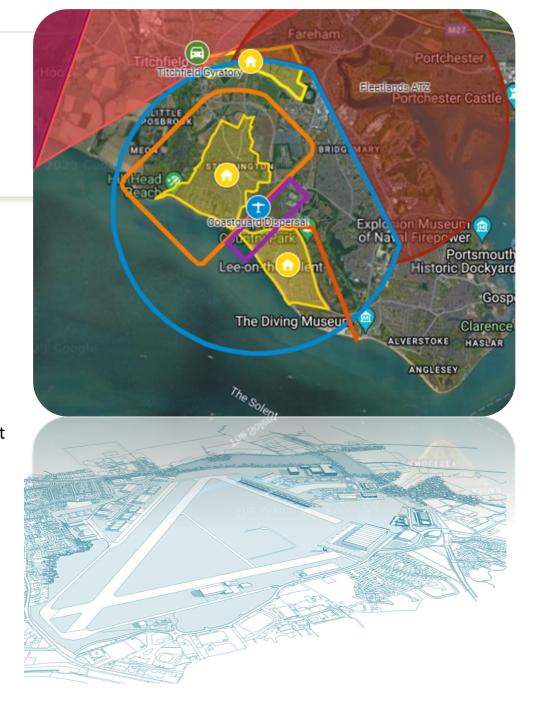
Aero revenue = Landing fees, handling, hangarage, parking, circuits.

Commercial Revenue = Aviation fuel.

Costs

Controlled costs = Employment and overtime costs, training, insurance licensing, wildlife control. IT maintenance, equipment, RCA fees, safeguarding and marketing.

Uncontrolled costs = Utilities, grass cutting, foreign object debris (FOD) sweeping, vehicle maintenance.



FY23 Executive Highlights Safety and Security



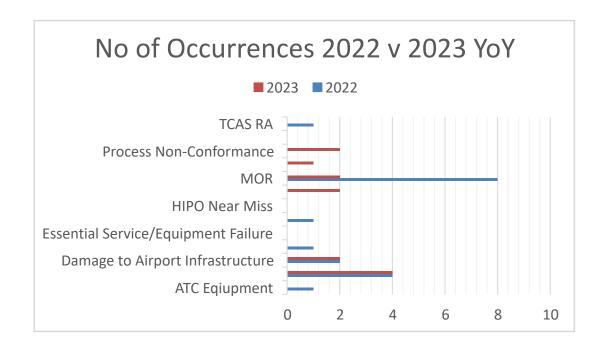
Air Traffic Management Audit undertaken Mar 2023. Minor administrative findings and overall, very complimentary report from the Regulatory authority



The Emergency Planning Committee met Apr 23, Plans for a Table Top Exercise later in the year and plan for LiveEx 2024



Solent Airport continues to operate safely with 13 occurrence reports being recorded in 2023.



2023 Reports

- PNC Aircraft operating outside CAA daylight VFR, aircraft approach to incorrect RWY
- MOR ATZ infringement, Aircraft operating outside CAA daylight VFR and RWY Incursion
- Damage to Airport Infrastructure EH101 downwash sign damage
- Damage to Aircraft 4 x tyre puncture

2022 Reports

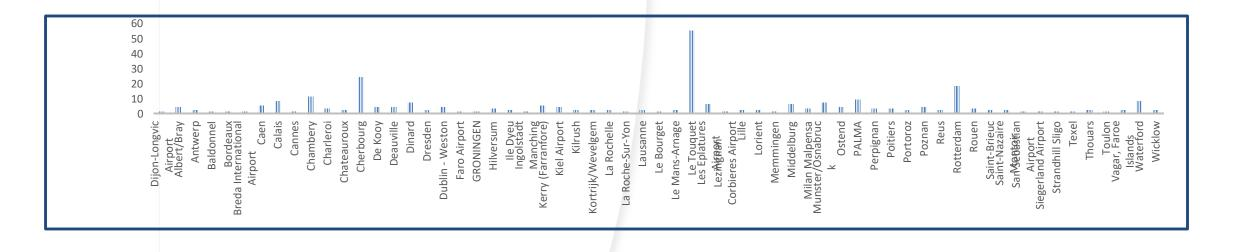
- TCAS RA CG175
- MOR 2 x PAN, 2 x ATZ Infringement, Airprox, Bird Strike, PAN MAYDAY
- First aid for café customer
- ATC equipment failure
- Damage to Airport Infrastructure 2 x pavement break up
- Damage to A/C 3 x punctures, 1 x tailwheel fail

FY23 Executive Highlights - International Movements

66 international movements
Highest user airport based TBM9







FY23 Executive Highlights – Airport Operations



RFFS training – Hot fire training Conducted at Bournemouth Airport



Hangar Management – Bellman 4 into operation 24 A/C relocated more strategically.



Re-fueling – outdoing forecast sales FY23 = 368,000L

FY24 forecast 424,000L



Aerodrome Flight Information Service Officers (4 + 1 adhoc.)





FY23 Executive Highlights - Airspace

- Drone Permits issued for UAS operations within the FRZ:
 - 2022 = 56
 - 2023 = 19
- Crane Permits issued (within 6km of the aerodrome):
 - 2022 = 22
 - 2023 = 6
- Ongoing discussion with MAA & CAA for the use of an upper portion Fleetlands ATZ









Airport Development

- Aeronautical Ground Lighting AGL. Design finalised and ongoing dialogue with the CAA.
- Performance Based Navigation PBN (GNSS). Initial meeting held with the CAA on 31st May, response was positive.
- Visual Control Room.
- Managed Hangarage Hangar P.
- Taxiway Maintenance.
- Airport Fuel Supply Assets.
- Carbon Sustainability & Environmental, Social and Governance road map being developed to support Council Master Plan.

